



**DEPARTMENT OF THE ARMY**HEADQUARTERS, 3<sup>rd</sup> BRIGADE COMBAT TEAM
OPERATION IRAQI FREEDOM, COB SPEICHER
TIKRIT, IRAQ APO AE 09393

CP3AAS61490618 - 25 CP3AAS61490618 - 26

29 July 2006

MEMORANDUM FOR RECO	RD		
SUBJECT: Commander's Emer (b)(6) (Claim Number 06)	gency Response Progr -IT6- <del>086</del> (3), (b)	ram payment to	(b)(6)
1. On 12 June 2006, SUV, but in the process lost con Coalition Forces vehicle. Two c and (b)(6) were also injured in the accident	(b)(6)  trol of his car. He subshildren were killed as a	sequently lost control of result of the accident	head on collision with an oncoming of the vehicle and was struck by a (b)(6) (b)(6)
2. I certify that CERP funds are	available to pay	(b)(6) the two decedents and	In the amount of \$5,500. I a \$500 condolence payment for the
3. The request to pay been legally reviewed. There is	(b)(6) no legal objection to th		f \$5,500 from CERP has ecordingly approved.
	(	(b)(3), (b)(6)	
	Proje	ct Purchasing Officer	



# **DEPARTMENT OF THE ARMY**HEADQUARTERS, 101<sup>st</sup> AIRBORNE DIVISION (AIR ASSAULT) TASK FORCE BAND OF BROTHERS COB SPEICHER, IRAQ APO AE 09393

AFZB-JA-C		26 July 2006
MEMORANDUM OF OPINI	ON	
SUBJECT: Claim of	(b)(6)	6-IT6-085
1. Identifying Data:	(b)(6)	Samarra, Iraq
2. Date and place the incide 2006, near Samarra, Iraq.	ent occurred giving	rise to the claim: The claim occurred on 12 July
3. Amount of claim and dat	e it was filed: Clair	mant filed a claim for \$12,500.00 on 8 July 2006.
		nsideration under the provisions of the Foreign Claims apter 10, Army Regulation 27-20. This claim was filed
consisting of 2 up armored SU using the southbound lane. Claimant swerved to av was struck by the CF patrol.  (b)(6) and 3 were in	JVs, also moving no laimant's vehicle wa oid the civilian conv 2 members of claima jured ed death certificates,	(b)(6), hospital report and medical records, diagram, legal
omissions of U.S. soldiers or negligent or wrongful. AR 2' U.S. military department. Pri revealed that an unknown civ	civilian employees of 7-20, para. 2-2c(4) list vate contractors are silian convoy in up areactual cause of the cl	ability under the FCA may be based on acts or of a U.S. military department only if they are considered sts persons considered to be civilian employees of a not included in said list. A search of the SIGACTS mored SUVs initiated the chain of events which caused laimant's injuries was the vehicle collision with the CF e FCA.
		ommend payment of CERP condolence payment in the personal injuries of three individuals.
		(b)(3), (b)(6)
L		CENTCOM 005507

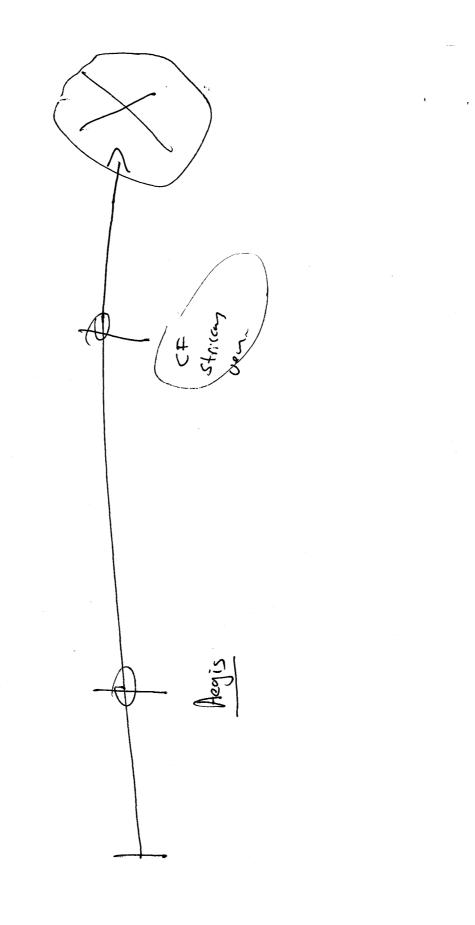


### **TF Band of Brothers Claims Intake Form**



To: United States Army Foreign Claims Commission	
From: Name:	
POA/ATT:	
Power of Attorney provided and interpreter approved: one incl. See	
Decedents: V	
Hometown: Samarra Pragi Resident:	
Hometown. Savini R	
My claim arose at:	
(Town) (City) (Country)	
My claim arose on: June 12,06	
Month Day Year	
Proof of Ownership: N/A	
UIN Match:	
Interpreter Approved:	
Death Certificates (Name, Cause of Death, Age, and Time of Death Consistent with Claimant	
allegations) (b)(6) - COD is vehicle collision extreme trauma.	
- COD is vehicle recident	
☐ Interpreter Approved:	
La Access de March	
Medical Report/Legal Expert Opinion: See Minou(CAR / 1886).	
interpreter Approved:	ı
Medical Report/Legal Expert Opinion: See American Med.    Interpreter Approved: Reconcl.    Witness Statement (Consistent?): down the Wrong direction.    Interpreter Approved: Father    Sive a brief statement of the assident or incident on which the claim for damages to property or for	•
Interpreter Approved:	
(E) Father	
Give a brief statement of the accident or incident on which the claim for damages to property or for	
personal injury is based. (Use back of this sheet if necessary.)	
06.30 A.M.; Sanarra highway.	
1 To C. & Davis Course	
C was driving to Digala, & Aegis convoy	
WAS Coming from wang wat down Road. The	
C swenued out of the WAY, & WAS Struck	/C
by a CF convoy traveling in the opposite	
3 injured & 2 deceased.	
3 injured & 2 deceased. (b)(6) (Driver) dis Ability	
3 injured & 2 deceased.  (Driver) disability >  (Aegis convoy was traveling in GMCs.	
3 injured & 2 deceased. (b)(6) (Driver) dis Abillity	

List in detail the amount of property d lamage or personal injury: (Attach bi			ing from the property	
	2>	Amount		
PT X 3	>	,		
	 Total:	12,50	0	
claim as damages: (Indicate amount	in U.S. dollars a			
		(b)(6)		
(Signatu	re of Claimant)			
Subscribed before me this 8 day o	f July .	200 <b>6</b> .	<u> </u>	
	(b)(3), (	0)(6)		





#### **DEPARTMENT OF THE ARMY**

OFFICE OF THE STAFF JUDGE ADVOCATE
HEADQUARTERS, 101ST AIRBORNE DIVISION (AIR ASSAULT)
OPERATION IRAQI FREEDOM, COB SPEICHER
TIKRIT, IRAQ APO AE 09393

AFZB-JA-C

#### MEMORANDUM FOR RECORD


SUBJECT: Waiver of Notification

- 1. I, the Claimant, hereby agree that if I fail to provide any requested evidence to the CMOC Claims Office within sixty (60) days of the date below or to request a written extension of the sixty (60) day period, such inaction shall constitute an affirmative act of abandonment of my claim, and my claim shall be administratively closed in accordance with the provisions of DA PAM 27-162, paragraph 13-3(f).
- 2. I further agree that if I wait longer than sixty (60) days from the date below to return to the CMOC to receive notification of the final disposition of my claim or to request a written extension of the sixty (60) days period, this failure will result in denial of the claim. The claim will be administratively closed in accordance with the guidance above.

1. أنا المشتكي هنا اوافق على اني اذا فشلت في اثبات طلبي بالادلة الكافية الى دائرة الشكاوي (السيماك) خلال مدة (60) ستون يوما من تاريخ اليوم او طلب التمديد (الاستناف) خلال فترة ستون (60) يوما مذا سوف يسبب عدم تكوين تلكيد لفضيتي . ويسبب نلك قضيتي سوف تترك و تغلق اداريا طبقا للقانون (د. اب. ام 27-162. من الفقرة 13-3(ف).


رة (السيماك) لأستلام النتيجة	ته ب مه ما من التاريخ المحدد من دائر	رافق على اني اذا انتظرت اكثر من (60 )مم	2.وانا كذلك او
<ul> <li>بتسبب برفض قضيتي .</li> </ul>	-	، لقضيتي أو لطلب التمديد خلال الفترُة المح	
		ف تغلق اداريا وفقا للقاتون.	و القضية سو
	(b)(6)		
Claimant Signature:			
Sworn before	, on _	day of200	

Pages 8 through 13 redacted for the following reasons:
----Foreign Language Documents



PATIENT NAME:	(b)(6)
SSN:	(b)(6)
DIAGNOSIS:	s/p MVC with arm and hand lacerations
ADMISSION DATE	2: 12 June 2006
DISCHARGE DATI	E: 13 June 2006
	SE: Patient was admitted overnight for observation and ily. Her hospital course was uncomplicated. She was rating a regular diet upon discharge.
DISPOSITION:	Discharged to home with family
FOLLOW UP:	Sutures out in 7-10 days with your regular doctor
MEDICATIONS:	Motrin elixir Tylenol elixir
(b)(3), (b)(6)	
<u>.</u>	
	Foreign Language

DISCHARGE SUMMARY



Welcome 2LT

Patient Reg./Update


Patient Search

Patient Info.

Reports

Patients By Service

#### **Patient Treatment History**



Reverse Record Order

View SF 502 Narrative Summary (PDF)

AUTHOR	DATE	NOTES	FACII
(b)(3), (b)(6)	6/12/2006 11:16:48 AM	(b)(6) brought in by helicopter after MVC between her vehicle and an up-armored HV. Pt stable at scene and en route, no loss of consciousness. Here pt complaining of pain in arm and right hand. Sats 100% RA, BP 107/58, P 76, RR 30, T 99.1 O HEENT normal. Chest normal, lungs CTA. abd soft, nd, non tender. Pelvis stable. Back normal. entire spine non tender. Ext - few 2-3 cm lacs on right forearm thru dermis. 1 cm lac left palm. Labs - BE -4. H/H OK CXR-no ACPD Right arm, left hand xray - no fx, no FÑ CT head - normal. A/P: s/p MVC with lacs to right arm (repaired in sterile fashion with sutures after irrigation) and palm (left open, dressed). Admit ICW for observation and boarding until family can assist with disposition to home.	47th ( Tikrit
	6/13/2006 9:31:50 AM	Saw patieint again this am. complaining only of pain in right hip - pelvis xrays negative and still ambulatory. Likely (expected) soreness from mvc. DISCHARGE SUMMARY PATIENT NAME:  (b)(6) DIAGNOSIS: s/p MVC with arm and hand lacerations ADMISSION DATE: 12 June 2006 DISCHARGE DATE: 13 June 2006 HOSPITAL COURSE: Patient was admitted overnight for observation and disposition with family. Her hospital course was	47th ( Tikrit

	Discharged to home with family FOLLOW UP: Sutures out in 7-10 days with your regular doctor MEDICATIONS: Motrin elixir Tylenol elixir (b)(3)(b)(6) , MD								
	STATUS	LOCATION	DATE	FACILITY	AUTHOR				
INPATIENT ICW-FOB SPIECHER		ICW-FOB SPIECHER	6/12/2006	47th CSH Tikrit	LEAK				

uncomplicated. She was ambulating and tolerating a regular diet upon discharge. DISPOSITION:

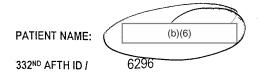
View or Add Attached Files - 0 Current

Patient Transport History

https://jpta.fhp.osd.mil/PatientInformation/secured/reports/PatientHistory.aspx

6/13/2006

### 332ND AFTH TRANSFER - D/C SUMMARY BALAD AB, IRAQ



AGE:

DATE OF ADMISSION:

12 June 2006

SEX:

Male

16

DATE OF DISCHARGE:

17 june 2006

### HPI / MECHANISM & PATTERN OF INJURY:

Pt is young Iraqi male involved in MVA, with initial GCS of 13-14, but normla vital signs.

SPITAL / O	PERATIVE C	OUKSE:	
332 EMDG- BALAD		1	Pt is young Iraqi (b)(6) involved in MVA, with initial GCS of 13-14, but normla vital signs. Had decreasing GCS which required intubation, initially moved all four extremities to command. + Fast examination on initial scan. Taken to OR for exploratory Laparotomy. To go to CT scan after exp lap to eval head, neck, and abd/pelvis.
332 EMDG- BALAD		5/12/2006 LO:16:25 AM	Preop Dx: Positive Fast examination. Post Op DX: Same, splenic lac, and small grade two falciform liver lac. Procedure: Exp Lac and splenectomy and control liver oozing Surgeons: (b)(3)(b)(6) Aneesth: GETA
332 EMDG- BALAD		5/12/2006 1:32:04 PM	Neuro- CT head shows small bilateral ich in thalamus. No surgical intervention, no signs of increase icp by imaging. Will wean to extubate and follow clinical exam.
332 EMDG- BALAD	(b)(3), (b)(6)	6/12/2006 7:00:36 PM	ICU Admission Note: Hx as above MVA with spleen and liver laceration, FAST positive in ER, went immediately to OR for Ex-lap, he underwent splenectomy and contol of liver bleeding Neuro: slow to wake up and lapses in to a sleep but follows commands when prompted. CT head bilateral thalami petechial hemorrhages o/w normal. DAll sedation withdrawn, will control pain with morphine prn, dilatin 300mg qd for 7 days CT c-spine negative, c-spine cleared clinically. Pulm: CXR normal, tolerated spontaneous breathing trial, extubated to face mask, wean fi02 to room air with Sp02 100%, Plan IS q1 GI: S/P splenectomy, will give immunizations, will advance diet slowly as tolerates CV: stable no issues Renal post op lytes Normal, good urine output, will dc foley when more alert ID: s/p splenectomy, no bowel injury, DC all antibiotics Heme: post op H/H 19/31 will follow serial HCT EXT: Pelvic fx: verticle fx of left superior pelvic ramus, fx of sacrum with verticale orientation at S1-S2, Ortho eval stable on clinical examrecommended CT pelvis-pend
332 EMDG- BALAD		6/13/2006 9:09:30 AM	Pt confused and not very communicative this am. Has right sided gaze preference. Sent from unit without foley and on liquids. First postop day today. No BS. Mile

	987829 3,375	<u> </u>	
332 EMDG- BALAD		6/14/2006 10:13:47 AM	Repeat head ctscan - no changes, thalamic petechiae. Temp to 102.5, has defervesced. WBC increased to 24k from 16k, wound - no erythema. CXR - rll atelectasis or infiltrate. Plan - will d/w ID about anitibiotics, concerned because of postsplenectomy status. Will start making arrangements for continued care in Iraqi hospital, anticipate extended stay because of CHI.
332 EMDG- BALAD	(b)(3), (b)(6)	6/14/2006 3:52:54 PM	INFECTIOUS DISEASES: Adolescent Iraqi male originally admitted 12 Jun s/p MVA with liver/spleen lacs s/p splenectomy on 12 Jun. Also with stable thalamic petechiae on head CT. Noted yesterday on rounds to be somewhat lethargic, and last night was febrile to 102. Today remains lethargic, but complains of left flank discomfort, nausea, anorexia and headache. Denies shortness of breath. No diarrhea per nursing staff. Meds: Dilantin, Percocet PRN VS Tc 101, 124/76, P101, Sat 99% RA. Tired, somewhat difficult to awaken. No nuchal rigidity. Tachycardic, regular. Poor cooperation with pulm exam. Abd soft, midline incision healing well, no rebound/guarding, mild RUQ/flank tenderness. Ext with PCS in place, RUE PIV without any erythema. CXR last night with RLL opacity (atx/pna/contusion) new in last 24 hours, WBC 23K up from 16 24 hour prior (was 22K post-op), plt 219, creat 0.7. A/R Adolescent male s/p MVA and splenectomy now with fever and mildly lethargic. Diff Dx includes PNA, ATX, abd abscess, and reaction to dilantin. Given s/p splenectomy, most worrisome possibility would be early pneumococcal or meningococcal disease. 1. Would obtain blood and urine cultures and dilantin level 2. Start ceftriaxone 2g IV q12 empirically for now 3. Consider d/c dilantin 4. Consider abd CT if fails to improve and no diagnosis made in next 24-48 hours.
332 EMDG- BALAD		6/15/2006 9:12:19 AM	Pt continues to be relatively lethargic. Has some torticolis of neck. ID note noted. Not febrile now. WBC pending. Abd soft and nontender. Plan discontinue foley and adv diet if awakens. D/w neurosurgery, who feels no further treatment for head injury. Will d/w Dr Landrum re? spinal tap.
332 EMDG- BALAD		6/15/2006 1:16:34 PM	INFECTIOUS DISEASES: Still lethargic to some degree. Afebrile. Exam unchanged. Cultures pending. Would continue ceftriaxone for now while awaiting cultures. Given that he is afebrile and otherwise stable, would not LP now or get CT.
332 EMDG- BALAD		6/16/2006 9:12:03 AM	Afebrile, MS improved. Able to get teenager to move head to midline but has pain on left side. Foley had to be reinserted. WBC down to 11k. Plan - d/c antibiotics, place in c-collar and remove Foley once again. Pt and family still want pt to go home tomorrow, will reevaluate.
332 EMDG- BALAD		6/17/2006 9:19:56 AM	Pt without complaints. Has tolerated po, ambulated and haslessneck pain. Staples dced and incision without infection. Plan discharge today to family. Has received pneumovax.

	0	<u>′</u> <b>(</b>	
None: Closed head inj	ury should resolve	with time, no heavy lifting from abdo	ominal incision for 6 weeks.
DEDTIMENT LAD O V	DAY DECILITS	DISCHARGE DX A	ND CONDITION:
PERTINENT LAB & X See above	RAT RESULTS		nectomy and closed head injury
OCC above		S/P MVA with Spier	lectorny and olosed nead injury
DISP & RX:			
Discharge To home			
MEDICATIONS: Pe	rcocet (P po q 4h pi ————————————————————————————————————	m # 40.	CONTINUED ON REVERSE SIDE
VENT Yes No	Mode Tidal Volume Rate FiO <sub>2</sub> PEEP PS	MEDICAL EQUIPMENT ACCOMPANYING PATIENT:	
LITTER AMB	1	EDICAL ATTENDENT   Yes   No	NON-MEDICAL Yes No ATTENDENT
RE-EVAL REQUIRED IN	EMT Yes		
(b)(3), (b)(6)	ID, Maj USAF	(b)(3), (b)(6)	

Original – Patient (transfer package) Copy – Inpatient Medical Record Copy - SGH

The state of the s

CLICK EDIT, CLICK CORY THEN PASTE INTO JPTA

t://surgeons/JPTA./ Transfer-Discharge Summary (Jaso).doc (23 Jul05)

#### CONVOY LIST OF REMAINS OF DECEASED PERSONNEL PRIVACY ACT STATEMENT AUTHORITY: 10 USC Sections 1481 through 1488, EO 9397, Nov. 1943 (SSN). PURPOSE AND USE: This form is used to establish initial identification of deceased personnel. DISCLOSURE: Personal information provided on this form is given on a voluntary basis. Failure to provide this information, however, may result in improper identification of the deceased person and person making visual identification. 1. FROM 3. DATE PREPARED 4. PAGE Balad Mortuary (YYYYMMDD) 20060613 OF **PAGES** VEHICLE/AIRCRAFT 6. EVACUATION 7. TENTATIVELY IDENTIFIED DECEDENT (If unidentified, so state) **ID NUMBER** NUMBER a. NAME (Last, First, Middle Initial) b. GRADE c. SSN d. ORGANIZATION 068-06/Balad B.T.B. Unknown IRAQI (b)(6)dNothing Follows/ 8. AIRCRAFT/VEHICLE 9. AIRCRAFT/VEHICLE COMMANDER DEPARTED b. GRADE c. ORGANIZATION SUITE CO. H. TIME (b)(3), (b)(6) E-5 II. DATE IYYYYMMDDI e. DATE SIGNED (YYYYMMDD) (b)(3), (b)(6) 10, AIRCRAI T/VEHICLE 20060613 ARRIVED a. NAME (Last, First, Middle Initial) H. TIME b. GRADE c. ORGANIZATION H. DATE IYY YMMODI (b)(3), (b)(6) e. DATE SIGNED (YYYYMMDD) DD FORM 1075, JUL 1998 (EG) PREVIOUS EDITION MAY BE USED.

**CENTCOM 005525** 

Designed using Perform Pro, WHS/DIOR, Jun 98



C:\Documents and Settings

(b)(6)

# DEPARTMENT OF THE AIR FORCE 332nd Air Force Theater Hospital Balad Air Base, Iraq

June 13, 2006

### MEMORANDUM FOR THE GUARDS AT NORTH GATE/LSA ANACONDA

FR	ROM: 332 <sup>nd</sup> EMDG/SGH Air Force Theater Hospital – LSAA/Balad AB										
SU	IBJEC <sup>-</sup>	<b>T:</b> Tran	sfer of the	Human	Remair	ns		•			
1.	after th	ne appro er huma ns o/. M	the family o opriate sect in remains. fortuary Aff	urity me The fa	easures mily is a	, into the requestir	ng that t	al sear hey tak	e receipt	oarking lot of the	
2.	to con	ne to the	ortuary Affa e gate to co her DSN	ordinat	e the tra	ansfer. I	f you ca	nnot re	ach Mor	will arrang tuary Affai his matter.	rs
			(b)(2)High						(b)(3), (b)(6)		

**CENTCOM 005526** 

Desktop\\smail\\sh's Folder\Letters\Remains Transfer Letter.doc

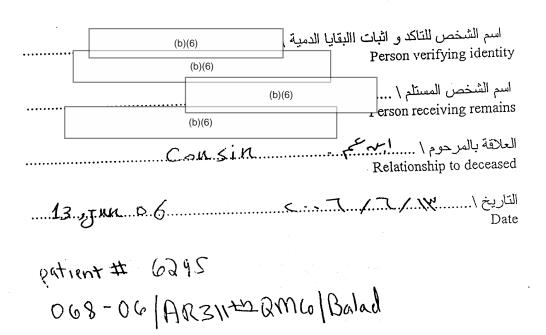


### MULTI-NATIONAL FORCES - IRAQ

	A 1 nerod	and wishes the
The Multinational Force-Iraq of the human remains o	(b)(6)	his/her primary purtesies required
acknowledges that Coalition f	on and have been treated with the sation forces. The person receiving the forces have provided the remains in the call customs is wholly unintentional at were found with the remains are	a respectful manner. on the part of Coalition

و في حالة وجود أو ادر آك آية انتهاك للعادات و التقاليدالمحلية فبكل الاسف انة ليس عمدا و غير مقصود كليا من جانب قوات التحالف.

مع العلم جميع البتاع الشّخصية التي وجدت مع البقايا سوف ترجع اليكم بالقائمة المرفقة.







## TF 30<sup>TH</sup> MED BDE **CCIR REPORT**

**DIRECT REPORTING UNIT:** 332 AEW / EMDG / MCC

**CCIR REPORTING UNIT:** 

DATE AND TIME OF INCIDENT: 12 June 06 1/12

TYPE OF INCIDENT: Dog

LOCATION OF INCIDENT: 332 EMD6 AFTH Bulad

**PERSONNEL INVOLVED:** 

NAME: Makaswa, Makaswa ID NUMBER: (b)(6) NATIONALITY: Iraqi

SUBJECT:

**REMARKS:** 

**PUBLICITY:** 

**POC NAME:**  $\mathcal{T} \zeta_{2} \neq (b)(3), (b)(6)$ 

NUMBER:

(b)(2)High

FFIR#

PIR# N/A

TF30 MED CCIR REPORT: FORMAT AS OF 24OCT05

Social Security Account No., Register Number and Ward Number  CAUSE OF DEATH  TO. DISEASE OR CONDITION DIRECTLY LEADING TO  THE CAUSE OF DEATH  TO DISEASE OR CONDITION DIRECTLY LEADING TO  THE CAUSE OF MARKET REPORT TO THE MARKET REPORT TO  TO ACCOUNT THE GENERAL SECTION AND THE PROPERTY OF THE CAUSE OF THE MARKET REPORT TO THE DISEASE  B. OTHER BIGNIFICANT CONDITIONS CONTRIBUTIONS  B. OTHER BIGNIFICANT CONDITIONS CONTRIBUTIONS  B. OTHER BIGNIFICANT CONDITIONS CONTRIBUTIONS  CONDITION CAUSING IT  10. TYPE OF ACTION  IN ATTEMBACE  11. TYPE OF ACTION  NOUN DAY MONTH YEAR INSTITUTE ACTION  TYPE OF ACTION  NOUN DAY MONTH YEAR INSTITUTE OF THE DISEASE  D. DISTANCE OF PERSONNELL OFFICER  SECTION C - RECORD OF AUTOPSY  21. AUTOPSY PERFORMED IN Yes, pive desc and piece)  YES   NO AUTOPSY PERFORMED IN Yes, pive desc and piece)  YES   NO AUTOPSY PERFORMED IN Yes, pive desc and piece)  YES   NO AUTOPSY PERFORMED IN Yes, pive desc and piece)  YES   NO AUTOPSY PERFORMED IN Yes, pive desc and piece)  YES   NO AUTOPSY PERFORMED IN Yes, pive desc and piece)  YES   NO AUTOPSY PERFORMED IN YES, pive desc and piece)  YES   NO YES, SIGNATURE OF PHYSICIAN PERFORMING AUTOPSY  22. PHOVISIONAL PATHOLOGICAL FINDINGS	FOR USE OF THIS FORM, SEE AR 40400; THE PROPONENT AS	OF DEATH	- The Surgeon Gener		LOCATION O	F HOSPITA	
1. PATIENT DATA Patient's ward plate will be used to impaint   2. TIME OF DEATH structure property year   3. MEDICAL EXAMINENT Identifying data if available)   1. TAGE   1. TIME OF DEATH structure property year   3. MEDICAL EXAMINENT Identifying data if available)   1. TAGE   1. TIME OF DEATH structure property years   3. MEDICAL EXAMINENT Identifying data if available)   1. TAGE   1. TIME OF DEATH   1. TIME	Prepare, in one copy only, items 1 through Print or type entries.	Instruct gh 10 and sig	tions - Medical C yn Item 11.	Send form, I of the Day, f	without delay t or necessary a	to the Regis etion and fi	strar or Administrative Officer or preparation of required
1. PATIENT DATA (Patient's ward plate will be used to impoint    Canada   C		SECTION A	CONTRACTOR OF THE PERSON NAMED OF THE PERSON N		R'S REPORT		
(b)(6)  Leag. Civilian  B. CHAPLAIN NOTIFIED  G. NAME, ADDRESS AND RELATIONSHIP OF RELATIVE DR FRIEND  PRESENT AT DEATH  PRESENT AT DEATH  APPROXIMATE INTERVAL  BELIGION  B. CHAPLAIN NOTIFIED  G. NAME, ADDRESS AND RELATIONSHIP OF RELATIVE DR FRIEND  PRESENT AT DEATH  APPROXIMATE INTERVAL  BELIGION  B. CHAPLAIN NOTIFIED  G. NAME, ADDRESS AND RELATIONSHIP OF RELATIVE DR FRIEND  PRESENT AT DEATH  APPROXIMATE INTERVAL  BELIGION  B. CHAPLAIN NOTIFIED  CAUSE OF DEATH  APPROXIMATE INTERVAL  BELIGION  B. CHAPLAIN NOTIFIED  TO LIGHT BOSA OF CONDITION DRECTLY LEADING TO  BLATT for sea a consequence of I  B. CHAPLAIN NOTIFIED  TO LIGHT BOSA OF LABOR SHOWN SHOW AND ADDRESS AND THE CONDITION OF CONDITION WITH SHOWN SH	1. PATIENT DATA (Patient's ward plate identifying data if available)	will be used t			ATH CHOUL-day-E	Tonth-yeari	CORONER'S CASE
Patient's name (Last, first, middle Initial) Grade, Social Security Account No., Register Number and Ward Number  CAUSE OF DEATH  7. DISSASE OR CONDITION DIRECTLY LEADING TO CONTRIBUTING date and chair desired of dyage, a.e., ar complication which severed death the disease, signs.  7. ANTECEDENT CAUSES Behaved deadly and disease, signs.  7. ANTECEDENT CAUSES Behaved deadly and disease, signs.  8. OTHER BIOMIFICANT CONDITIONS CONTRIBUTING  8. OTHER BIOMIFICANT CONDITIONS CONTRIBUTING  9. OTHER BIOMIFICANT CONDITIONS CONTRIBUTING  10. TYPE OF ACTION  TYP	May (b)(6)			4. RELIGION	10	· <u> </u>	5. CHAPLAIN NOTIFIED
CAUSE OF DEATH  CAUSE OF DEATH	Lragi Civilian					ELATIONS	IP OF RELATIVE OR FRIEND
T.P. DISEASE OF CONDITION DISECTLY LINEARY TO THE DEATH OF THE OPEN AND DEATH THE GODE AND THE MAN THE GODE AND THE GODE	Patient's name (Last, first, middle Initial) Social Security Account No., Register Nu	Grade, mber and Wa	rd Number		a and		
DEATH (THE does not make the mode of whyse, approximate fallings, and the mode of whyse, approximate fallings, and the mode of which caused deem)  70. ANTECEDENT CAUSES Model conditions, if any, physician be doesed, plant, and the doesed deem)  71. ANTECEDENT CAUSES Model conditions, if any, physician be doesed, shalling the underlying condition test?  72. ANTECEDENT CAUSES Model conditions, if any, physician be doesed, shalling the underlying condition test?  73. ANTECEDENT CAUSES Model conditions, if any, physician be doesed, shalling the underlying condition test?  74. ANTECEDENT CAUSES Model conditions, if any, physician be done on the doesed with the doesed			OF DEATH				BETWEEN ONSET
TO. ANTECEDENT CAUSES Michael Seasons and process. Seasons the underlying for to the above recess. Seasons the underlying condition lest of the above recess. Seasons the underlying condition lest of the above recess. Seasons the underlying condition lest of the death, but not related to the disease b.  8. OTHER SIGNEFICANT CONDITIONS CONTRIBUTING CONTRIBUTING CONDITION CAUSING IT  9. DATE 10. TYPE OR PRINTED IN ATTENDANCE D.  9. DATE 10. TYPE OR PRINTED IN ATTENDANCE DEPOSON IN ATTENDANCE DEPOSON IN ATTENDANCE DEPOSON IN ATTENDANCE DEPOSON IN AUTHOR DAY MONTH YEAR INITIALS OF REPONSEILE OFFICER IN PROCESS OF THE DEPOSIT OF THE D	DEATH (This does not mean the mode of dying, e.g., heart failure, asthenia, etc., it means the disease, lokul	* BU	atel (	èrehi	l edi	Le.	haus
8. OTHER SIGNIFICANT CONDITIONS CONTRIBUTING TO THE DEATH, BUT NOT RELATED TO THE DISEASE OR CONDITION CAUSING IT  9. DATE  10. TYPE OF ACTION TYPE OF ACTION TYPE OF ACTION TYPE OF ACTION HOUR DAY MONTH YEAR INTIALS OF RESPONSIBLE OFFICER 15. POST ADJUTANT GENERAL NOTHED 16. INFORMATION OFFICE NOTHED 17. RED CROSS NOTIFIED 18. POST ADJUTANT GENERAL NOTHED 19. SECTION C - RECORD OF AUTOPSY 20. AUTOPSY PERFORMED Iff yes, pive date and place) 19. SECTION C - RECORD OF AUTOPSY 21. AUTOPSY ORDERED BY (Signature) 22. PROVISIONAL PATHOLOGICAL FINDINGS  23. DATE  24. TYPED NAME AND GRADE OF PHYSICIAN PERFORMING 25. SIGNATURE OF PHYSICIAN PERFORMING AUTOPSY 26. DATE  27. TYPED NAME AND GRADE OF PHYSICIAN PERFORMING 27. TYPED NAME AND GRADE OF PHYSICIAN PERFORMING 28. DATE  29. DATE  20. AUTOPSY 20. SIGNATURE OF PHYSICIAN PERFORMING 20. SIGNATURE OF PHYSICIAN PERFORMING AUTOPSY 21. AUTOPSY 22. SIGNATURE OF PHYSICIAN PERFORMING AUTOPSY	giving rise to the above course, stating the underlying	· Clo	or as a consequence of the last of the las	ence off	c op	ensh ide	lt min
IN ATTENDANCE (b)(3), (b)(6)  SECTION B - ADMINISTRATIVE ACTION  TYPE OF ACTION  HOUR DAY MONTH YEAR INITIALS OF RESPONSIBLE DEFICER  12. TELEGRAM TO NEXT OF KIN OR OTHER AUTHORIZED PERSON  13. POST ADJUTANT GENERAL NOTIFIED  14. IMMEDIATE CO OF DECEASED NOTIFIED  15. INFORMATION OPPICE MOTHED  16. POST MONTHARY OFFICER NOTIFIED  17. RED CROSS NOTIFIED  18. OTHER (Specify)  19. SECTION C - RECORD OF AUTOPSY  20. AUTOPSY PERFORMED (If yes, pive date and place)  YES NO  21. AUTOPSY PERFORMED BY (Signature)  22. PROVISIONAL PATHOLOGICAL FINDINGS  23. DATE  24. TYPED NAME AND GRADE OF PHYSICIAN PERFORMING  AUTOPSY  25. SIGNATURE OF PHYSICIAN PERFORMING AUTOPSY  26. DATE  27. THERDMANCE IN AUTOPSY  28. DATE  27. THERDMANCE IN AUTOPSY  28. DATE  28. DATE  29. THERDMANCE IN AUTOPSY  AUTOPSY  29. SIGNATURE OF PHYSICIAN PERFORMING AUTOPSY  29. DATE  20. AUTOPSY  20. SIGNATURE OF PHYSICIAN PERFORMING AUTOPSY	TO THE DEATH, BUT NOT RELATED TO THE DISEAS	e E		,			
TYPE OF ACTION HOUR DAY MONTH YEAR INITIALS OF RESPONSIBLE DEFICER  12. TELEGRAM TO NEXT OF KIN OR OTHER AUTHORIZED PERSON  13. POST ADJUTANT GENERAL NOTIFIED  14. IMMEDIATE CO OF DECEASED NOTIFIED  15. INFORMATION OPPICE NOTIFIED  16. POST MORTUARY OPPICER NOTIFIED  17. RED CROSS NOTIFIED  18. OTHER (Specify)  19.  20. AUTOPSY PERFORMED IN YES, give date and piece)  19. YES NO  21. AUTOPSY ORDERED BY (Signature)  22. PROVISIONAL PATHOLOGICAL FINDINGS  23. DATE  24. TYPED NAME AND GRADE OF PHYSICIAN PERFORMING  25. SIGNATURE OF PHYSICIAN PERFORMING AUTOPSY  26. DATE  27. TYPED NAME AND GRADE OF PHYSICIAN PERFORMING  26. DATE	, I'm 11 w un r	R				(b)(6)	
12. TELEGRAM TO NEXT OF ICH OR OTHER AUTHORIZED PERSON  13. POST ADJUTANT GENERAL NOTIFIED  14. IMMEDIATE CO OF DECASED NOTIFIED  15. INFORMATION OPPICE NOTIFIED  16. POST MORTURARY OFFICER NOTIFIED  17. RED CROSS NOTIFIED  18. OTHER (Specify)  19.  SECTION C - RECORD OF AUTOPSY  20. AUTOPSY PERFORMED (If yes, give date and place)  YES NO  21. AUTOPSY ORDERED BY (Signature)  22. PROVISIONAL PATHOLOGICAL FINDINGS  23. DATE  24. TYPED NAME AND GRADE OF PHYSICIAN PERFORMING  25. SIGNATURE OF PHYSICIAN PERFORMING AUTOPSY  26. DATE  27. TYPED NAME AND GRADE OF PHYSICIAN PERFORMING  28. DATE  27. TYPED NAME AND GRADE OF PHYSICIAN PERFORMING  28. DATE	TYPE OF ACTION	GEC :		<del></del>	<del></del>	YEAR	INITIALS OF RESPONSIBLE OFFICER
14. IMMEDIATE CO OF DECEASED NOTIFIED  15. INFORMATION OFFICER NOTIFIED  16. POST MORTUARY OFFICER NOTIFIED  17. RED CROSS NOTIFIED  18. OTHER (Specify)  19.  SECTION C - RECORD OF AUTOPSY  20. AUTOPSY PERFORMED IN yes, give date and place)  21. AUTOPSY ORDERED BY (Signature)  22. PROVISIONAL PATHOLOGICAL FINDINGS  23. DATE  24. TYPED NAME AND GRADE OF PHYSICIAN PERFORMING  25. SIGNATURE OF PHYSICIAN PERFORMING AUTOPSY  26. DATE  27. TYPED NAME AND GRADE OF PHYSICIAN PERFORMING  27. TYPED NAME AND GRADE OF PHYSICIAN PERFORMING  28. DATE  27. TYPED NAME AND GRADE OF PHYSICIAN PERFORMING		ized Person					
15. INFORMATION OPPICE NOTIFIED 16. POST MORTUARY OFFICER NOTIFIED 17. RED CROSS NOTIFIED 18. OTHER (Specify) 19.  SECTION C - RECORD OF AUTOPSY 20. AUTOPSY PERFORMED Iff yes, give date and place) 21. AUTOPSY ORDERED BY (Signeture) 22. PROVISIONAL PATHOLOGICAL FINDINGS 23. DATE 24. TYPED NAME AND GRADE OF PHYSICIAN PERFORMING 25. SIGNATURE OF PHYSICIAN PERFORMING AUTOPSY 26. DATE 27. TYPED NAME AND GRADE OF PHYSICIAN PERFORMING 27. TYPED NAME AND GRADE OF PHYSICIAN PERFORMING AUTOPSY							
15. POST MORTUARY OFFICER NOTIFIED  17. RED CROSS NOTIFIED  18. OTHER (Specify)  19.  SECTION C - RECORD OF AUTOPSY  20. AUTOPSY PERFORMED (If yes, give date and place)  YES NO  21. AUTOPSY ORDERED BY (Signature)  22. PROVISIONAL PATHOLOGICAL FINDINGS  23. DATE  24. TYPED NAME AND GRADE OF PHYSICIAN PERFORMING  AUTOPSY  25. SIGNATURE OF PHYSICIAN PERFORMING AUTOPSY							
17. RED CROSS NOTIFIED  18. OTHER (Specify)  19.  SECTION C - RECORD OF AUTOPSY  20. AUTOPSY PERFORMED IN yes, give date and place)  YES NO  21. AUTOPSY ORDERED BY (Signature)  22. PROVISIONAL PATHOLOGICAL FINDINGS  23. DATE  24. TYPED NAME AND GRADE OF PHYSICIAN PERFORMING  AUTOPSY  25. SIGNATURE OF PHYSICIAN PERFORMING AUTOPSY		~	<b> </b>		<u> </u>	<u> </u>	
18. OTHER (Specify)  19.  SECTION C - RECORD OF AUTOPSY  20. AUTOPSY PERFORMED (If yes, give date and place)  YES NO  21. AUTOPSY ORDERED BY (Signature)  22. PROVISIONAL PATHOLOGICAL FINDINGS  23. DATE  24. TYPED NAME AND GRADE OF PHYSICIAN PERFORMING  AUTOPSY  25. SIGNATURE OF PHYSICIAN PERFORMING AUTOPSY			<del> </del>			<b> </b>	<u> </u>
SECTION C - RECORD OF AUTOPSY  20. AUTOPSY PERFORMED IN yes, give date and place)  21. AUTOPSY ORDERED BY (Signature)  22. PROVISIONAL PATHOLOGICAL FINDINGS  23. DATE  24. TYPED NAME AND GRADE OF PHYSICIAN PERFORMING  25. SIGNATURE OF PHYSICIAN PERFORMING AUTOPSY  26. DATE  27. TYPED NAME AND GRADE OF PHYSICIAN PERFORMING			<del> </del>		-	<b></b>	ļ.,
SECTION C - RECORD OF AUTOPSY  20. AUTOPSY PERFORMED IN yes, give date and place)  21. AUTOPSY ORDERED BY (Signature)  22. PROVISIONAL PATHOLOGICAL FINDINGS  23. DATE  24. TYPED NAME AND GRADE OF PHYSICIAN PERFORMING  25. SIGNATURE OF PHYSICIAN PERFORMING AUTOPSY  26. DATE  27. TYPED NAME AND GRADE OF PHYSICIAN PERFORMING		**********	<del> </del>		-	<del> </del>	<u> </u>
21. AUTOPSY PERFORMED ## yes, give date and place)  21. AUTOPSY ORDERED BY (Signature)  22. PROVISIONAL PATHOLOGICAL FINDINGS  23. DATE  24. TYPED NAME AND GRADE OF PHYSICIAN PERFORMING  25. SIGNATURE OF PHYSICIAN PERFORMING AUTOPSY  26. DATE  27. TYPED NAME AND GRADE OF PHYSICIAN PERFORMING  28. DATE  27. TYPED NAME AND GRADE OF PHYSICIAN PERFORMING		60	OTION C. PECC	DDD OF AUTO-	l ev	L	
23. DATE  24. TYPED NAME AND GRADE OF PHYSICIAN PERFORMING AUTOPSY  25. SIGNATURE OF PHYSICIAN PERFORMING AUTOPSY  26. DATE  27. TYPED NAME AND GRADE OF PHYSICIAN PERFORMING	[]	e)	OHON C - RECC			D BY (Signatu	rel .
AUTOPSY  25. SIGNATURE OF PHYSICIAN PERFORMING 26. DATE  27. TYPED NAME AND COAD OF THE SIGNATURE OF PHYSICIAN PERFORMING AUTOPSY	2. PROVISIONAL PATHOLOGICAL FINDINGS	The hand the state of the state					
26. DATE 27. TYPED NAME AND GRADE OF REGISTRAR 28. SIGNATURE OF REGISTRAR .	1 111 60 14014	E AND GRADE OF	F PHYSICIAN PERFOR	RMING 25.	SIGNATURE OF PH	iysician Perf	ORMING AUTOPSY
	16. DATE 27. TYPED NAME	AND GRADE OF	REGISTRAR	28,	SIGNATURE OF RE	GISTRAR	•

DA FORM 3894, OCT 72 REPLACES DA FORM 8-257, 1 JAN 61, WHICH WILL BE USED.

USAPA V2.01

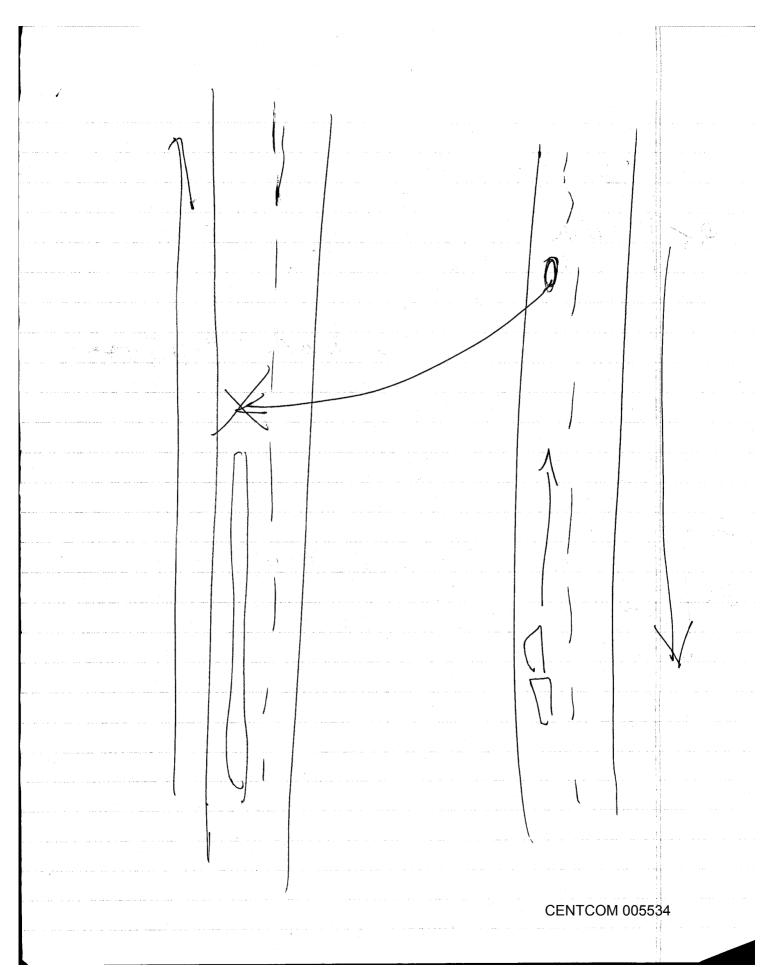
DATE	SYMPTOMS, DIAGNOSIS, TREATMENT, TREATING ORGANIZATION (Sign each entry)
	Death Note
	Yours Tine and the Amax In
125m 1X	in what in Mills of Sever hood
1116	with solution oders.
	Curses uncel la la va con la la treal
	News or could be not there in
	Cured hilital edem No Sunch
	options. A handat to TW
	Que Ferdany Exhibited and
	allusad ta dia a general cone
	with dun. She was handred
	dead at 11: 12 Aug on 12 Jul 06
	(b)(3), (b)(6)
	315
	hate Entry
12-June 06	Surger Summay -
	Namethed earlier less monning un US Ning CASEVAC
	I beliegeter. Ten details available. Apparent meden 7 MVC
	& devastating Traumate Bran Lynn; open B frontal shull
· · · · · · · · · · · · · · · · · · ·	practure with fixed, delated pipels. Other injures milude
	(R) preumoder ax, CT scar of brain should uncal herreshox
	brauston effarement and global bypoxa. Hemosungery
	concus as non-wealle. Pt mined & ICV for compact
	and upuel @ 1112 pm. Promound by & (b)(6)
	and myself.
	(b)(3), (b)(6)  STANDARD FORM 600 (REV. 6-97) BACK
Mnuman	
(b)(6)	
m/ ng, (1)	ulian (ted)

	<del></del>	MILITARY	OPERATIO	NS			1. DATE (Y	YYYMMDO)	2.	PAGE	<u> </u>	•
₹ R	ECORD OF	PERSONAL EFFE			SED PERSONNEL		20061	612	1,	)F	ì	PAGES
AUTHODITY, 10 UC	C Captions 1	481 through 1488, EO 9	207 Nov. 104	P	RIVACY ACT STATEME	NT	1-3,000	<u> </u>				
		s used to establish initial										
[					ry basis. Failure to provid	. this information I	Outlover may ro	ault in improp	e idootifiaa	tion of		
person and person ma	king visual id	entification.	15 giren en a r	- Columbia	ry vasis. Tanute to provid	e tins miormation, i	iowever, may re		er identifica	tion of	tne decea	isea
3. TENTATIVELY IDENT  a. NAME (Last, First, Middle		<del></del>	b. GRAD	E	c, SSN	d. ORGANIZATIO	N	e. STATUS	1, [	DATE OF	STATUS	
RTR 11 11	70W7	*		,	Batient# 6295	Train.		Decea		YYYYMI	MDD)	
4. PLACE OF RECOVER'	Y (Include grid	coordinates)	1,1	4	6295	5. DATE OF REC	COVERY	6. EVACUA	<u> </u>		061	2_
332nd EMDG (HOSPITAL) BALAD, IRAQ						2060612 068-061			AR311th QMCO/BALAD			ALAD
7. INVENTORY OF EFFE	CTS					IAWOUE	<i>/</i>	1000 00				
a. QUANTITY	b. DESCRIPT	TION				c. RECEIVED	d. CONDITION		. DISPOSIT	ION		
	η	othing for	ind -				1					
									-			
						<b> </b>	-		<del></del>			
		<del></del>	***************************************			<del> </del>	1					
	<del></del>		<del></del>		<del></del>		<del> </del>					
				<u>.</u>			<u> </u>					
8. FUNDS/NEGOTIABLE a. Quantity	b. DESCRIPT		UE ITEMS TE	RANSI	AITTED WITH EFFECTS	c. RECEIVED	d. CONDITION		. DISPOSIT	ION		
		41.	7 1				_					$\overline{}$
	- re	thing 4	oved			<del> </del>	+===					
			·									
		REPRESENT (X as appro			<del></del>		<u> </u>					
10. PREPARING OFFICIA		ALL KNOWN EFFE	CTS RECOVER	ED FRO	M UNIT	X ALL KNOW	N EFFECTS RECO	VERED FROM	REMAINS			
(b)(3)(b)(6)	, , ,			b. GI	RADE E-S	c. DRGANIZATIO		) (MA)	<del></del>			
d. SIGNATURE				Т		1311111 (141)			. DATE SIG	NED		
	(b)(3), (b)(	(6)							(YYYYMM			
11.	· · / (~ / )						<del></del>		2006	061	<u>d</u>	
a. NAME (Last, First, Middle	le Initial)	<u>-</u>		b. 0	GRADE	c. ORGANIZATIO	N.	<del></del>				
d. SIGNATURE				ــــــــــــــــــــــــــــــــــــــ			·	7	. DATE SIG			
	**								(YYYYMM	(םס		
12. RECEIVING OFFICIA	ıL				·	<del></del>			· -	<del></del>	<del></del>	
a. NAME (Last, First, Midd)	le Initial)			b. Gi	RADE	c. ORGANIZATIO	N					
d. SIGNATURE				1		1494 5		7	. DATE SIG	NED		
									(YYYYMM	00)		
DD FORM 1076, JU	11 1998			PRI	EVIOUS EDITION MAY BE	tisco.			<del></del>			ISAPA VI DO


, RECORD				DATE	
	(Effects and Pi	ATION PROCES	SSING		
LACT MANE FIRST MANE				3006 06/2	1
LAST NAME - FIRST NAME - MI known number)	IDDLE INITIAL /C	Or un- GRADE	SERVICE NO. SS	AN CIL CASE NUMBER (If appli	cable)
	^		atient#	,	
NAME OF CEMETERY, EVACUA	TION MUNADED	or search and R	6295	n/A	[
THE OF CEMETERY, EVACOA	LION NOWBER' (	OR SEARCH AND R	ECOVERY NUMBER	PLOT ROW	GRAVE
068-06 100 2113	th Ami	1811			
068-06 AR 3/12 RECEIVED FROM	th ama/	DAIGO		1/a 1/a	n/a
OFFICIAL IDENTIFICATION FOUR	7/2 R	Sall To		IMPRINT OF IDENTIFICATION	N TAĞ
	ND WITH REMAI	NS (Include person	al Effects aiding identific		1
none found		,,,,,,,,,,,,,,,,,,,,,,,,,,,,,,,,,,,,,,,	ar erreats alaring lateritific	a-	
Tound					11
<b>,</b> '	٠.			,	) )
				1100	_ 11
İ				/ 50	0
				1 1	11
l					
ITEMS OF CLOTHING AND THE					1
indistinct, follow procedures out!	IPMENT FOUND V	WITH REMAINS (In	dicate type, color, size,	 markings, service, etc. If laundry	marks are
, , , , , , , , , , , , , , , , , , , ,		"			
none &	ound				
					ļ
_					1
· ·					. 1
					1
					1
					Į
FINGERPRINTS TAKEN	X-I				[
YES NO		RAYS MADE		FLUOROSCOPE STATEMENT AT	TACHED
				FLUOROSCOPE STATEMENT AT	TACHED
PHOTOGRAPHS TAKEN	AN	YES NO	STATEMENT MADE	YES KNO	1
	AA	YES NO	STATEMENT MADE	CHEMICAL STATEMENT ATTAC	1
PHOTOGRAPHS TAKEN  YES NO	АА	YES NO		YES KNO	1
PHOTOGRAPHS TAKEN	MUSCULARITY	YES NO NTHROPOLOGICAL YES NO PHYSICAL D		CHEMICAL STATEMENT ATTAC	1
PHOTOGRAPHS TAKEN  YES NO  ESTIMATED HEIGHT	MUSCULARITY	YES NO NTHROPOLOGICAL YES NO PHYSICAL D	ESCRIPTION COLOR OF HAIR	CHEMICAL STATEMENT ATTAC	1
PHOTOGRAPHS TAKEN  VES NO  ESTIMATED HEIGHT	MUSCULARITY	YES NO NTHROPOLOGICAL YES NO PHYSICAL D	ESCRIPTION COLOR OF HAIR	CHEMICAL STATEMENT ATTAC  YES MNO  RACE OR NATIVITY	1
PHOTOGRAPHS TAKEN  YES NO  ESTIMATED HEIGHT	MUSCULARITY	YES NO NTHROPOLOGICAL YES NO PHYSICAL D	ESCRIPTION	CHEMICAL STATEMENT ATTAC	1
PHOTOGRAPHS TAKEN  VES NO  ESTIMATED HEIGHT	MUSCULARITY	YES NO NTHROPOLOGICAL YES NO PHYSICAL D	ESCRIPTION COLOR OF HAIR	CHEMICAL STATEMENT ATTAC  YES MNO  RACE OR NATIVITY	1
PHOTOGRAPHS TAKEN  VES NO  ESTIMATED HEIGHT	MUSCULARITY	YES NO NTHROPOLOGICAL YES NO PHYSICAL D	ESCRIPTION COLOR OF HAIR	CHEMICAL STATEMENT ATTAC  YES MNO  RACE OR NATIVITY	1
PHOTOGRAPHS TAKEN  YES NO  ESTIMATED HEIGHT  38  TATTOOS, SCARS OR MARKS O	MUSCULARITY  S )	YES NO NTHROPOLOGICAL YES NO PHYSICAL D Y	ESCRIPTION COLOR OF HAIR	CHEMICAL STATEMENT ATTAC  YES MNO  RACE OR NATIVITY	1
PHOTOGRAPHS TAKEN  VES NO  ESTIMATED HEIGHT	MUSCULARITY  S )	YES NO NTHROPOLOGICAL YES NO PHYSICAL D Y	ESCRIPTION COLOR OF HAIR	CHEMICAL STATEMENT ATTAC  YES MNO  RACE OR NATIVITY	1
PHOTOGRAPHS TAKEN  YES NO  ESTIMATED HEIGHT  38  TATTOOS, SCARS OR MARKS O	MUSCULARITY  S )	YES NO NTHROPOLOGICAL YES NO PHYSICAL D Y	ESCRIPTION COLOR OF HAIR	CHEMICAL STATEMENT ATTAC  YES MNO  RACE OR NATIVITY	1
PHOTOGRAPHS TAKEN  YES NO  ESTIMATED HEIGHT  38  TATTOOS, SCARS OR MARKS O	MUSCULARITY  S )	YES NO NTHROPOLOGICAL YES NO PHYSICAL D Y	ESCRIPTION COLOR OF HAIR	CHEMICAL STATEMENT ATTAC  YES MNO  RACE OR NATIVITY	1
PHOTOGRAPHS TAKEN  YES NO  ESTIMATED HEIGHT  38  TATTOOS, SCARS OR MARKS O  EVIDENCE OF HEALED FRACTUR	MUSCULARITY  S )	YES NO NTHROPOLOGICAL YES NO PHYSICAL D Y	ESCRIPTION COLOR OF HAIR	CHEMICAL STATEMENT ATTAC  YES MNO  RACE OR NATIVITY	1
PHOTOGRAPHS TAKEN  YES NO  ESTIMATED HEIGHT  38  TATTOOS, SCARS OR MARKS O	MUSCULARITY  S )	YES NO NTHROPOLOGICAL YES NO PHYSICAL D Y	ESCRIPTION COLOR OF HAIR	CHEMICAL STATEMENT ATTAC  YES MNO  RACE OR NATIVITY	1
PHOTOGRAPHS TAKEN  VES  STIMATED HEIGHT  38  TATTOOS, SCARS OR MARKS O  EVIDENCE OF HEALED FRACTUR  WOUNDS OR INJURIES	MUSCULARITY  S )	YES NO NTHROPOLOGICAL YES NO PHYSICAL D Y  M  IALFORMATIONS	ESCRIPTION COLOR OF HAIR	CHEMICAL STATEMENT ATTAC  YES MNO  RACE OR NATIVITY	1
PHOTOGRAPHS TAKEN  VES  STIMATED HEIGHT  38  TATTOOS, SCARS OR MARKS O  EVIDENCE OF HEALED FRACTUR  WOUNDS OR INJURIES	MUSCULARITY  S II	YES NO NTHROPOLOGICAL YES NO PHYSICAL D Y  M  IALFORMATIONS	ESCRIPTION COLOR OF HAIR	CHEMICAL STATEMENT ATTAC  YES MNO  RACE OR NATIVITY	1
PHOTOGRAPHS TAKEN  YES  SNO  ESTIMATED HEIGHT  38'  TATTOOS, SCARS OR MARKS O  EVIDENCE OF HEALED FRACTUR  WOUNDS OR INJURIES  SEC DO	MUSCULARITY  SIN BODY  RES AND BONE M	PHYSICAL D	ESCRIPTION COLOR OF HAIR Lack	THE MINO  CHEMICAL STATEMENT ATTAC  YES MINO  RACE OR NATIVITY  Trag,	HED
PHOTOGRAPHS TAKEN  YES  SNO  ESTIMATED HEIGHT  38'  TATTOOS, SCARS OR MARKS O  EVIDENCE OF HEALED FRACTUR  WOUNDS OR INJURIES  SEC DO	MUSCULARITY SIN BODY  RES AND BONE M  THE REMAINS	PHYSICAL D	ESCRIPTION COLOR OF HAIR Lack	CHEMICAL STATEMENT ATTAC  YES MNO  RACE OR NATIVITY	HED
PHOTOGRAPHS TAKEN  YES NO  ESTIMATED HEIGHT  38  TATTOOS, SCARS OR MARKS O  EVIDENCE OF HEALED FRACTUR  WOUNDS OR INJURIES  I HAVE PERSONALLY VIEWED TO THE BEST OF MY KNOWL	MUSCULARITY SIN BODY  RES AND BONE M  THE REMAINS LEDGE.	PHYSICAL D	SCRIPTION COLOR OF HAIR LACK AND ALL RESULTING	THE MINO  CHEMICAL STATEMENT ATTACE  YES MINO  RACE OR NATIVITY  TAG;  INFORMATION HAS BEEN RECOR	HED
PHOTOGRAPHS TAKEN  YES  SNO  ESTIMATED HEIGHT  38  TATTOOS, SCARS OR MARKS O  EVIDENCE OF HEALED FRACTUR  WOUNDS OR INJURIES  I HAVE PERSONALLY VIEWEL TO THE BEST OF MY KNOWL NAME, GRADE, AND ORGANIZAT	MUSCULARITY SIN BODY  RES AND BONE M  THE REMAINS LEDGE.	PHYSICAL D	ESCRIPTION COLOR OF HAIR Lack	THE MINO  CHEMICAL STATEMENT ATTACE  YES MINO  RACE OR NATIVITY  TAG;  INFORMATION HAS BEEN RECOR	HED
PHOTOGRAPHS TAKEN  YES NO  ESTIMATED HEIGHT  38  TATTOOS, SCARS OR MARKS O  EVIDENCE OF HEALED FRACTUR  WOUNDS OR INJURIES  I HAVE PERSONALLY VIEWED TO THE BEST OF MY KNOWL	MUSCULARITY SIN BODY  RES AND BONE M  THE REMAINS EDGE.	PHYSICAL DI YES MO NOTHROPOLOGICAL YES MO PHYSICAL DI Y  M  IALFORMATIONS  OF THIS DECEASED	AND ALL RESULTING	TYES MNO CHEMICAL STATEMENT ATTAC TYES MNO RACE OR NATIVITY TAG; INFORMATION HAS BEEN RECOR	HED
PHOTOGRAPHS TAKEN  YES NO  ESTIMATED HEIGHT  38  TATTOOS, SCARS OR MARKS O  EVIDENCE OF HEALED FRACTUR  WOUNDS OR INJURIES  I HAVE PERSONALLY VIEWEL TO THE BEST OF MY KNOWL  NAME, GRADE, AND ORGANIZAT	MUSCULARITY  SIN BODY  RES AND BONE M  THE REMAINS A  EDGE.  TION	PHYSICAL D	AND ALL RESULTING	THE MINO  CHEMICAL STATEMENT ATTACE  YES MINO  RACE OR NATIVITY  TAG;  INFORMATION HAS BEEN RECOR	HED


23 August 2005

7 dead (b)(6) Inimed (b)(6)**CENTCOM 005533** 



Pages 31 through 32 redacted for the following reasons:
----Foreign Language Document





Page 35 redacted for the following reason:
(b)(6)